
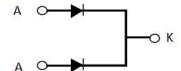


FRED Ultrafast Soft Recovery Diode, 20A

Features:

- Ultrafast Recovery
- 175°C operating junction temperature
- High frequency operation
- Low power loss, less RFI and EMI
- Low I_R value
- High surge capacity
- Epitaxial chip construction





Product Summary	
VR	400 V
IF(AV)	2*10A
trr	21ns

Description/Applications

These diodes are optimized to less losses and EMI/RFI in high frequency power conditioning system. The soft recovery behavior of the diodes offers the need as snubber in most applications. These devices are ideally suited for HF welding power converters and other applications where the switching losses are not significant portion of the total losses.

Absolute Maximum Ratings				
Parameter	Symbol	Test Conditions	Values	Units
Repetitive peak reverse voltage	Vrrm		400	V
Continuous forward current	lf(AV)	Tc =110°C	20	
Single pulse forward current	Ifsm	Tc =25°C	120	A
Maximum repetitive forward current	Ifrm	Square wave, 20kHZ	40	
Operating junction	Tj		175	°C
Storage temperatures	Tstg		-55 to +175	°C

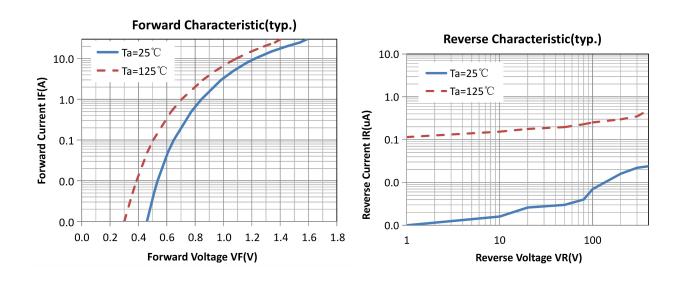


Parameter	Symbol	Test Conditions	Min	Тур.	Max.	Units
Breakdown voltage Blocking voltage	Vbr, Vr	Ir=100#A	400			
Forward voltage (Per Diode) V _F		IF=10A		1.15	1.45	V
	VF	IF=10 A, Tj =125°C		1.0	1.30	
Reverse leakage		Vr= Vrrm			10	
current(Per Diode)	Tj=150°C, VR=400V			100	μA	
Reverse recovery time(Per Diode)		I _F =0.5A, I _R =1A, I _{RR} =0.25A		30	40	
	lrr	I _F =1A,V _R =30V, di/ <i>dt</i> =200A/us		21	35	ns

Thermal characteristics

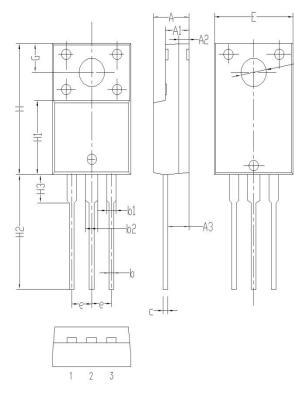
Paramter	Symbol	Тур	Units
Junction-to-Case	R _{ejc}	4.2	°C/W

Electrical performance (typic)





Package Information



TO-220F PACKAGE

Symbol	Dimensions(millimeters)	
Symbol	Min.	Max.
А	4.30	4.70
A1	2.80	3.20
A2	1.10	1.50
A3	2.50	2.90
b	0.50	0.75
b1	1.10	1.35
b2	1.50	1.75
С	0.45	0.75
е	2.34	2.7
E	9.85	10.45
Н	14.8	15.0
H1	8.30	8.70
H2	12.7	13.7
H3	3.10	3.50
G	2.50	2.90
ΦP	3.10	3.40