
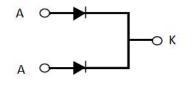


FRED Ultrafast Soft Recovery Diode, 10A

Features:

- Ultrafast Recovery
- 175°C operating junction temperature
- High frequency operation
- Low power loss, less RFI and EMI
- Low I_R value
- High surge capacity
- Epitaxial chip construction





Product Summary	
VR	600 V
IF(AV)	10A
trr	24 ns

Description/Applications

These diodes are optimized to less losses and EMI/RFI in high frequency power conditioning system. The soft recovery behavior of the diodes offers the need as snubber in most applications. These devices are ideally suited for HF welding power converters and other applications where the switching losses are not significant portion of the total losses.

Absolute Maximum Ratings				
Parameter	Symbol	Test Conditions	Values	Units
Repetitive peak reverse voltage	Vrrm		600	V
Continuous forward current	lf(AV)	Tc =110°C	10	
Single pulse forward current	Ifsm	Tc =25°C	90	A
Maximum repetitive forward current	Ifrm	Square wave, 20kHZ	20	
Operating junction	Тј		175	°C
Storage temperatures	Tstg		-55 to +175	°C

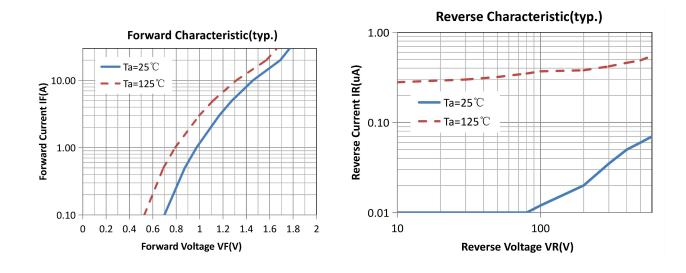


Parameter	Symbol	Test Conditions	Min	Тур.	Max.	Units
Breakdown voltage Blocking voltage	Vbr, Vr	Ir=100#A	600			
Forward voltage	Forward voltage	IF=10A		1.40	1.70	V
(Per Diode)	VF	IF=10A, Tj =125°C		1.25	1.60	
Reverse leakage	_	Vr= Vrrm			20	
current(Per Diode)	Tj=150°C, VR=600V			200	μ A	
Reverse recovery		I _F =0.5A, I _R =1A, I _{RR} =0.25A		35	50	
time(Per Diode)	trr	I _F =1A,V _R =30V, di/ <i>dt</i> =200A/us		24	35	ns

Thermal characteristics

Paramter	Symbol	Тур	Units
R _{θJC}	Junction-to-Case	3.0	°C/W

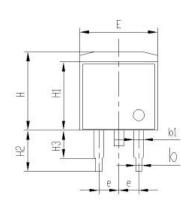
Electrical performance (typic)

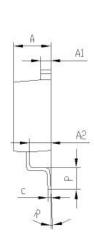




♀与Ⅲ

Package Information





TO-263 PACKAGE

Symbol	Dimensions(millimeters	
Symbol	Min.	Max.
А	4.50	4.90
A1	1.17	1.37
A2	2.40	2.80
b	0.60	1.00
b1	0.95	1.35
С	0.26	0.50
е	2.34	2.74
E	9.70	10.1
Н	9.80	10.2
H1	8.50	8.90
H2	5.05	5.45
H3	3.60	4.00
R	0°	6°
Р	2.55	2.95